

Lenovo S856 Quick Start Guide v1.0



Read this guide carefully before using your smartphone.

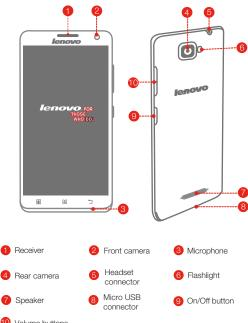
Technical specifications

	Model and system Model: Lenovo S856	System: Android	
\bigcirc	^D Dimensions and weight Height: 151 mm (5.94 inches) Depth: 8.95 mm (0.35 inch)	Width: 77.8 mm (3.07 inches) Weight: 175.5 g (0.39 lb)	
	Processor Processor: MSM8926, Quad Core, 1.2 GHz		
	Camera Type: CMOS Pixels: 8.0 megapixels (back) + 1.6 megapixels (front)		
	Battery Battery: 2500 mAh		
	Display Size: 5.5 inches Resolution: 1280 × 720 pixels	Screen: multi-touch LCD type: IPS	
=	Wireless Communication Bluetooth 4.0; WLAN 802.11 b/g/n; LTE FDD, WCDMA, GSM;		

GPS

Depending on the measuring method, the dimensions and weight might vary slightly.

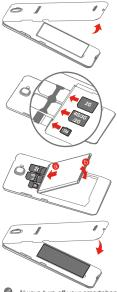
First glance



10 Volume buttons

Preparing your smartphone

You must insert the SIM card provided by your carrier to use cellular services. Set up your smartphone as shown.



Step 1. Open the back cover.

- Step 2. Insert the SIM cards and the memory card.
 - Tip: Insert the (U)SIM card into SIM1 slot and SIM card into SIM2 slot.

Step 3. Install the battery.

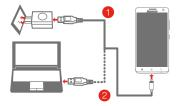
- Align the battery connectors on the battery with the pins in the battery compartment.
- b. Push the battery down into place.

Step 4. Install the back cover.

Always turn off your smartphone first before you insert or remove a SIM card. Insert or remove a SIM card with your smartphone on may damage your SIM card or smartphone permanently.

Charging the battery

Charge the battery as shown.



- Method 1. Connect your smartphone to a power outlet using the cable and USB power adapter that come with your smartphone.
- Method 2. Connect your smartphone to a computer using the cable that comes with your smartphone.
- Low battery power Fully charged Charaina

Turning on or turning off your smartphone



Turn on: Press and hold the On/Off button until the Lenovo logo appears.

Turn off: Press and hold the On/Off button for a few seconds, then tap Power off.

Restart: Press and hold the On/Off button for about 10 seconds.



Your smartphone has a rechargeable battery. For more information about battery safety, see the "Rechargeable battery notice" in the Important Product Information Guide shipped with your smartphone.

Learning more

To learn more information about your Lenovo smartphone and obtain the latest smartphone manuals, go to: http://support.lenovo.com/.

Getting support

For support on network service and billing, contact your wireless network operator. For instructions on how to use your device, go to: http://support.lenovo.com/.

European Union conformity

CE

Radio and Telecommunications Terminal Equipment Directive

This product is in compliance with the essential requirements and other relevant provisions of the Radio and Telecommunications Terminal Equipment Directive, 1999/5/EC.

Legal notices

Lenovo and the Lenovo logo are trademarks of Lenovo in the United States, other countries, or both. Other company, product, or service names may be trademarks or service marks of others.

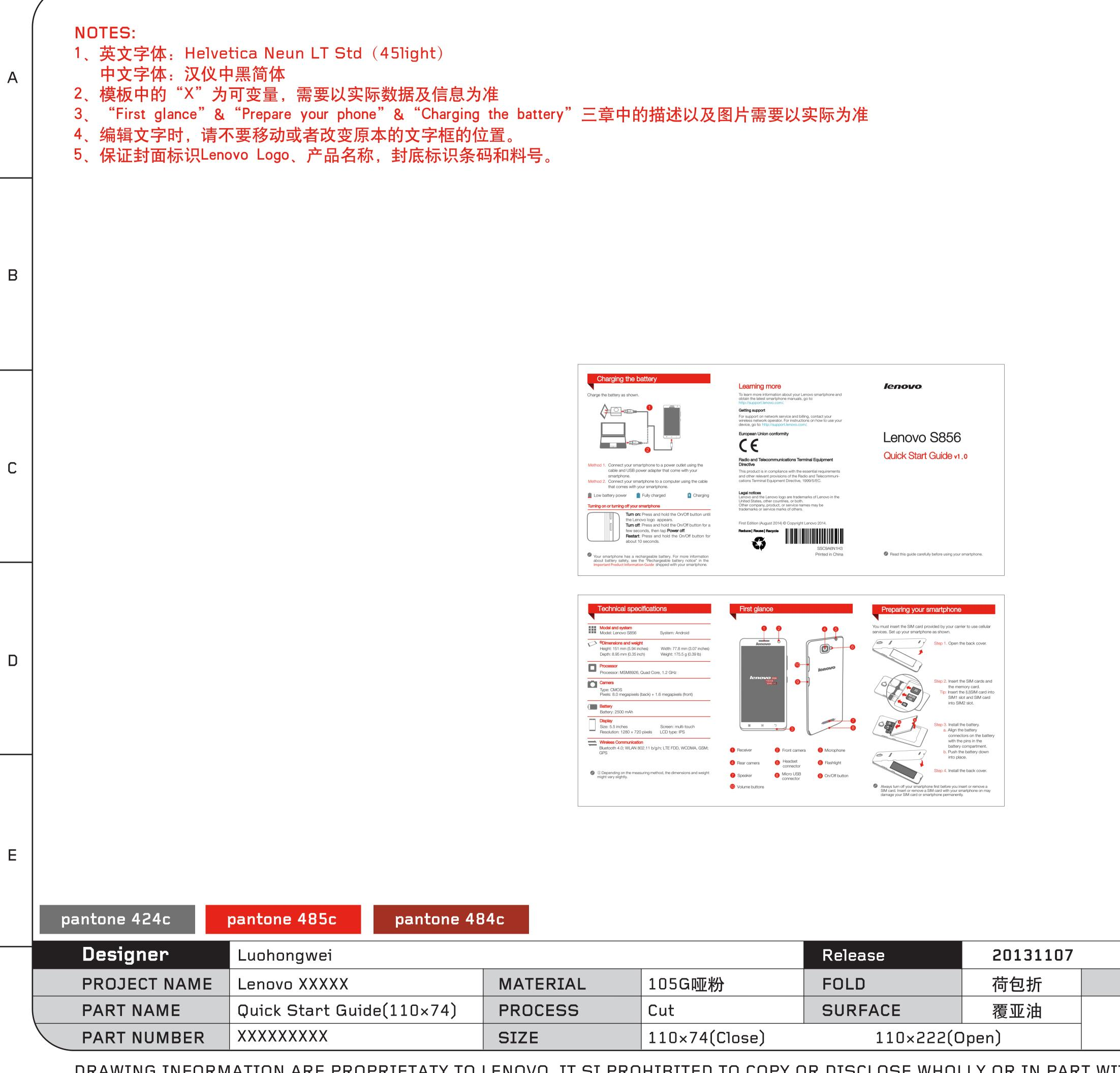
First Edition (August 2014) © Copyright Lenovo 2014.





SSC9A6N1H3 Printed in China





DRAWING INFORMATION ARE PROPRIETATY TO LENOVO. IT SI PROHIBITED TO COPY OR DISCLOSE WHOLLY OR IN PART WITHOUT PRIOR WRITTEN CONSENTE OF LENOVO.

	Release	20131107	
105G哑粉	FOLD	荷包折	Coloui
Cut	SURFACE	覆亚油	СМҮК
110×74(Close)	110×222(Open)		pantone 4

ır		
485c	Unit:mm	
	•	

