lenovo.

Lenovo S580

Quick Start Guide v1.0

Technical specifications



Model: Lenovo S580

System: Android



[©]Dimensions and weight

Height: 139.8 mm (5.50 inches)
Depth: 8.1mm (0.32 inch)

Width:69.9 mm (2.75 inches) Weight: 129 g (0.28 lb)



Processor

Processor: Qualcomm MSM8212 Quad Core 1.2GHz



Camera

Type: CMOS

Pixels: 8 megapixels Auto focus (Rear) 2 megapixels Fix focus (Front)



Battery

Battery: 2150 mAh



Display

Size: 5.0 inches Screen: multi-touch
Resolution: 1280 X 720 pixels LCD type: IPS

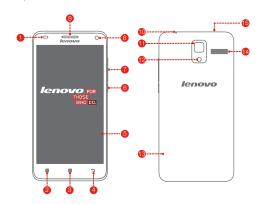


Wireless Communication

Bluetooth 4.0; WLAN 802.11 b/g/n; WCDMA, GSM; GPS

 ① Depending on the measuring method, the dimensions and weight might vary slightly.

First glance



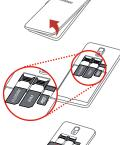
- ALS/PS sensor
- Back key
- Volume buttons
- Headset jack
- Back Cover

- 2 Menu key
- 6 Display
- 8 Front camera
- Back camera
- Speaker

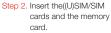
- 3 Home key
- 6 On/Off button
- Receiver
- Flashlight
- 16 Micro USB jack

Preparing your smartphone

You must insert the (U)SIM/SIM card provided by your carrier to use cellular services. Set up your smartphone as shown.



Step 1. Open the back cover.



Tip: Insert the (U)SIM card into SIM1 slot and SIM card into SIM2 slot.



Step 3. Install the battery.

- Align the battery connectors on the battery with the pins in the battery compartment.
- b. Push the battery down into place.

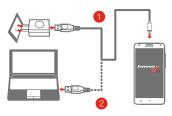


Step 4. Install the back cover.

Always turn off your smartphone first before you insert or remove (U)SIM/SIM card. Insert or remove (U)SIM/SIM card with your smartphone on may damage your SIM card or smartphone permanently.

Charging the battery

Charge the battery as shown.



- Method 1. Connect your smartphone to a power outlet using the cable and USB power adapter that come with your smartphone.
- Method 2. Connect your smartphone to a computer using the cable that comes with your smartphone.
- Low battery power
- Fully charged
- Charging

Turning on or turning off your smartphone



Turn on: Press and hold the On/Off button until the Lenovo logo appears.

Turn off: Press and hold the On/Off button for a few seconds, then tap **Power off**.

Your smartphone has a rechargeable battery. For more information about battery safety, see the "Rechargeable battery notice" in the Important Product Information Guide shipped with your smartphone.

Learning more

To learn more information about your Lenovo smartphone and obtain the latest smartphone manuals, go to: http://support.lenovo.com/.

Getting support

For support on network service and billing, contact your wireless network operator. For instructions on how to use your device, go to: http://support.lenovo.com/.

European Union conformity



Radio and Telecommunications Terminal Equipment Directive

This product is in compliance with the essential requirements and other relevant provisions of the Radio and Telecommunications Terminal Equipment Directive, 1999/5/EC.

Legal notices

Lenovo and the Lenovo logo are trademarks of Lenovo in the United States, other countries, or both.

Other company, product, or service names may be trademarks or service marks of others.

First Edition (August 2014) © Copyright Lenovo 2014.

Reduce | Reuse | Recycle





HQ60111186000 Printed in China

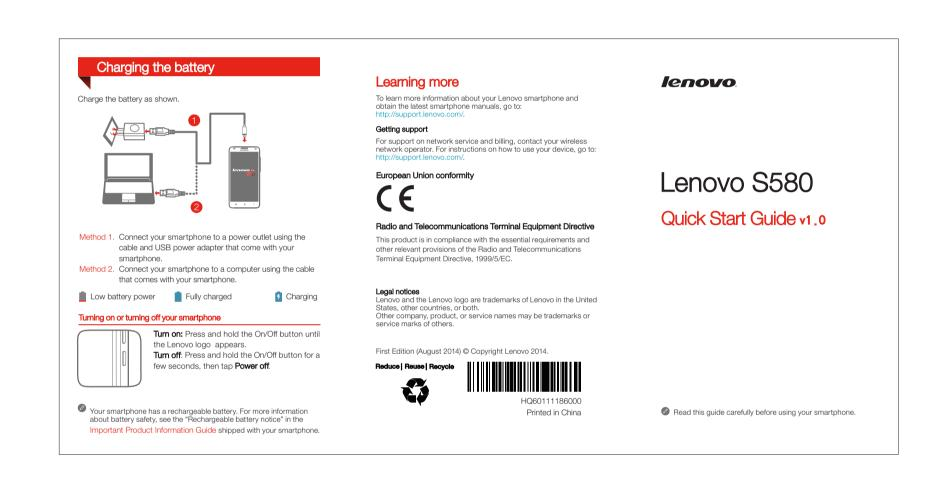
2 3 6

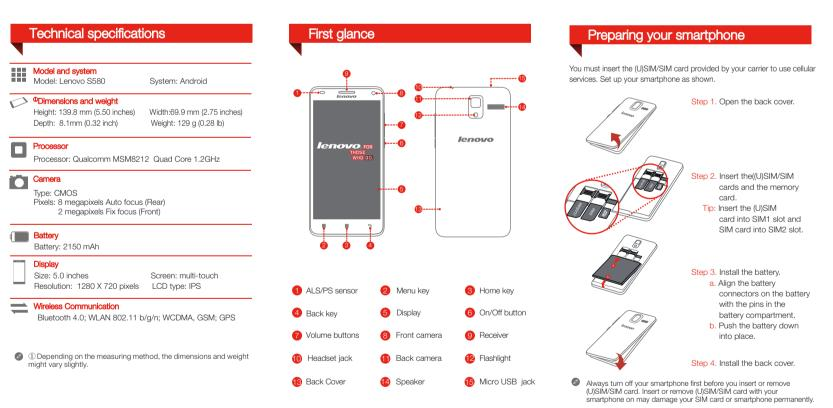
NOTES:

1、英文字体:Helvetica Neun LT Std(45light)中文字体:汉仪中黑简体

- 2、模板中的"X"为可变量,需要以实际数据及信息为准
- 3、 "First glance" & "Prepare your phone" & "Charging the battery" 三章中的描述以及图片需要以实际为准
- 4、编辑文字时,请不要移动或者改变原本的文字框的位置。
- 5、保证封面标识Lenovo Logo、产品名称,封底标识条码和料号。







pantone 424c pantone 485c pantone 484c

Designer	Luohongwei			Release	20131107		
PROJECT NAME	Lenovo S580	MATERIAL	105G哑粉	FOLD	荷包折	Colour	
PART NAME	Quick Start Guide(110×74)	PROCESS	Cut	SURFACE	覆亚油	CMYK	
PART NUMBER	XXXXXXXX	SIZE	110×74(Close)	110×222(Open)		pantone 485c	Unit:mm