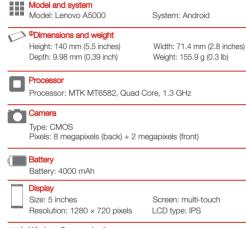


## Lenovo A5000 Quick Start Guide v1.0



Read this guide carefully before using your smartphone.

## **Technical specifications**

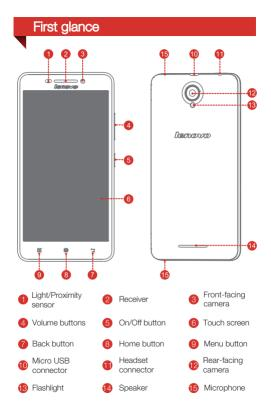


#### Wireless Communication

Bluetooth 4.0: WLAN 802.11 b/a/n: WCDMA, GSM; GPS

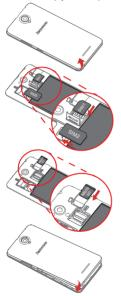


① Depending on the measuring method, the dimensions and weight might vary slightly.



### Preparing your smartphone

You must insert the SIM card provided by your carrier to use cellular services. Set up your smartphone as shown.



Step 1. Open the back cover.

Tip: The battery is unremovable, and is fixed to the phone. Please do not pull the battery, otherwise it will damage the phone.

Step 2. Insert the (U)SIM cards.

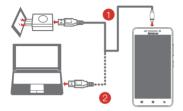
Tip: Insert the (U)SIM card into SIM1 slot and SIM card into SIM2 slot.

Step 3. Insert the memory card.

Step 4. Install the back cover.

Ø

Always turn off your smartphone first before you insert or remove a SIM card. Insert or remove a SIM card with your smartphone on may damage your SIM card or smartphone permanently. Charge the battery as shown.



- Method 1. Connect your smartphone to a power outlet using the cable and USB power adapter that come with your smartphone.
- Method 2. Connect your smartphone to a computer using the cable that comes with your smartphone.
- Low battery power Fully charged 7 Charging

#### Turning on or turning off your smartphone



Turn on: Press and hold the On/Off button until the Lenovo logo appears.

Turn off: Press and hold the On/Off button for a few seconds, then tap Power off.



Your smartphone has a rechargeable battery. For more information about battery safety, see the "Rechargeable battery notice" in the Important Product Information Guide shipped with your smartphone.

## Learning more

To learn more information about your Lenovo smartphone and obtain the latest smartphone manuals, go to: http://support.lenovo.com/.

#### Getting support

For support on network service and billing, contact your wireless network operator. For instructions on how to use your device, go to: http://support.lenovo.com/.

#### European Union conformity

# CE

#### Radio and Telecommunications Terminal Equipment Directive

This product is in compliance with the essential requirements and other relevant provisions of the Radio and Telecommunications Terminal Equipment Directive, 1999/5/EC.

#### Legal notices

Lenovo and the Lenovo logo are trademarks of Lenovo in the United States, other countries, or both. Other company, product, or service names may be trademarks or service marks of others.

First Edition (January 2015) © Copyright Lenovo 2015.

Reduce | Reuse | Recycle





70114780 Printed in China