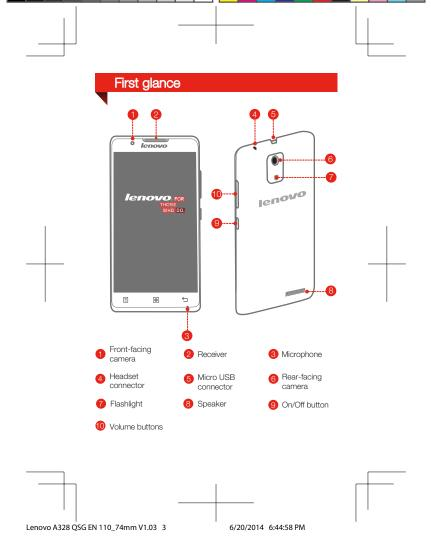
lenovo.

Lenovo A328

Quick Start Guide v1.0

Read this guide carefully before using your smartphone.

Technical specifications Model and system Model: Lenovo A328 System: Android Dimensions and weight Width: 68.5 mm (2.69 inches) Height: 132 mm (5.2 inches) Depth: 10.8 mm (0.425 inch) Weight: 140 g (0.328 lb) Processor Processor: MTK MT6582M, Quad Core, 1.3GHz Camera Type: CMOS Pixels: 5.0 megapixels (back) + 2.0 megapixels (front) Battery Battery: 2000 mAh Display Screen: 2-touch Size: 4.5 inches Resolution: 854 × 480 pixels LCD type: TN Wireless Communication Bluetooth 4.0; WLAN 802.11 b/g/n; WCDMA, GSM; GPS ① Depending on the measuring method, the dimensions and weight might vary slightly.

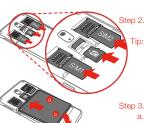


Preparing your smartphone

You must insert the SIM card provided by your carrier to use cellular services. Set up your smartphone as shown.



Step 1. Open the back cover.



Step 2. Insert the SIM cards and the memory card.

Tip: Insert the (U)SIM card into SIM1 slot and SIM card into SIM2 slot.



Step 3. Install the battery.

a. Align the battery connectors on the battery with the pins in the battery compartment.

b. Push the battery down into place.

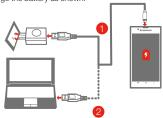


Step 4. Install the back cover.

Always turn off your smartphone first before you insert or remove a SIM card. Insert or remove a SIM card with your smartphone on may damage your SIM card or smartphone permanently.

Charging the battery

Charge the battery as shown.



Method 1. Connect your smartphone to a power outlet using the cable and USB power adapter that come with your smartphone.

Method 2. Connect your smartphone to a computer using the cable that comes with your smartphone.

Low battery power

Fully charged

Charging

Turning on or turning off your smartphone



Turn on: Press and hold the On/Off button until the Lenovo logo appears.

Turn off: Press and hold the On/Off button for a few seconds, then tap **Power off**.

Restart: Press and hold the On/Off button for a few seconds, then tap **Restart**.

Your smartphone has a rechargeable battery. For more information about battery safety, see the "Rechargeable battery notice" in the Important Product Information Guide shipped with your smartphone.



To learn more information about your Lenovo smartphone and obtain the latest smartphone manuals, go to: http://support.lenovo.com/.

Getting support

For support on network service and billing, contact your wireless network operator. For instructions on how to use your device, go to: http://support.lenovo.com/.

European Union conformity



Radio and Telecommunications Terminal Equipment Directive

This product is in compliance with the essential requirements and other relevant provisions of the Radio and Telecommunications Terminal Equipment Directive, 1999/5/EC.

Legal notices

Lenovo and the Lenovo logo are trademarks of Lenovo in the United States, other countries, or both. Other company, product, or service names may be trademarks or service marks of others.

First Edition (August 2014) © Copyright Lenovo 2014.

Reduce | Reuse | Recycle





HQ60111132000 Printed in China